## HYDROLUTION









**HEATING** 



**HOT SANITARY** 



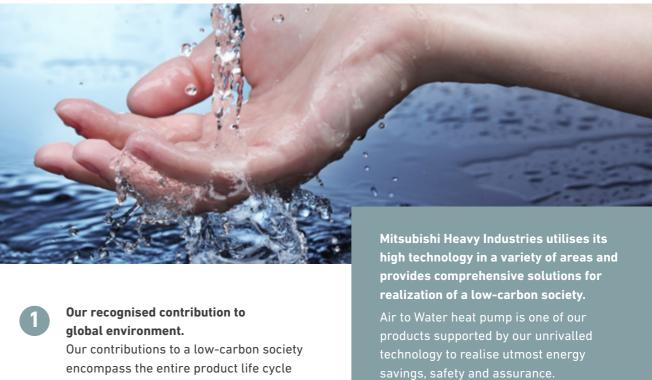
COOLING

## **WHY A** MHI HEAT PUMP?

Mitsubishi Heavy Industries air to water heat pump is a complete modern system for heating, cooling and producing hot sanitary water for houses. Offering effective energy saving and reducing carbon dioxide emission.



#### WHY A MHI HEAT PUMP?



encompass the entire product life cycle from efficient production, effective use of energy, effectual utilization of inexhaustible clean energy and recycling. This is a part of our accomplishments through unique technological features.

Our assured integration of high technology is the mainstay of a low carbon society.

> We have assured integration of high technology in a variety of areas including new clear power generation, transportation systems, desalination plants, and wind turbine generators. Our product portfolio covering entire social infrastructure is supported by our proven high technology. We integrate proprietary technologies which have already demonstrated their own significant capabilities in their fields to enhance the effect in our total solutions. Our air to water heat pump is an innovative system developed by using integration of high technology.

Heat pump technology for a low-carbon society

> Air to water heat pumps are a revolutionary energy recycling system which reduces environmental load by reusing heat energy produced in daily life. This first-rate energy saving system has been developed by our exceptional technology.

Saving running costs with use of heat pump technology

> Typically less than 1kW of output heat energy can be produced by conventional oil or gas boilers. Heat pump technology is capable of producing up to 5.32kW of heat energy from 1kW of energy input making the system 5.32 times more efficient than traditional means.



# BENEFITS OF HYDROLUTION

Our heat pump is a complete modern system for heating and cooling room air and producing sanitary hot water. It absorbs 'free' heat from outdoor air and amplifies it to generate ideal temperatures and hot water swiftly and efficiently.

#### **ENERGY SAVING**

Optimum annual operation costs are achived thanks to the inverter driven compressor. The speed of the compressor is controlled according to the demand resulting in the highest COP levels of 4.09~5.42\* in heating operation and is in accordance with Lot 1 energy class.

\*Condition 2 on page

#### **HIGH EFFICIENCY**

The compressor is designed to be efficient even at low ambient temperatures (down to -20°C) in order to be able to withstand the toughest winter climates.

#### INTEGRATED DESIGN

The compact size has been achieved by integrating the hot water tank for sanitary water use together with the water heat exchanger within the indoor units (HMA 60-S and HMA 100-S only). Electrical and piping work is simpler due to the integrated design.

#### 65°C HOT WATER

Maximum flow line temperature is 65°C with the use of an auxiliary electric heater used for hot water back-up and to cope with irregular and excessive hot water demand. The heat pump can keep producing the temperature of 58°C hot water without an auxiliary electric heater and can still produce this even at ambient temperatures between -20-43°C.

#### SILENT MODE

Silent mode function can reduce the sound level from the outdoor unit during heating mode by reducing the compressor and fan speed. The ON/OFF timer operation can be set with the remote controller.

Sound pressure level at 5m is 35 dB(A).

#### INTERNET CONNECTION

Customers can get a brief overview and the status of the MHI heat pump and the heating system remotely. It allows customers to control heating and hot water production.

## NEXT GENERATION REFRIGERANT R32

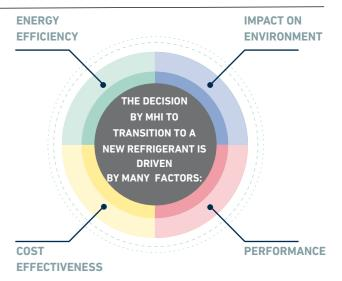
#### **R32 REFRIGERANT**

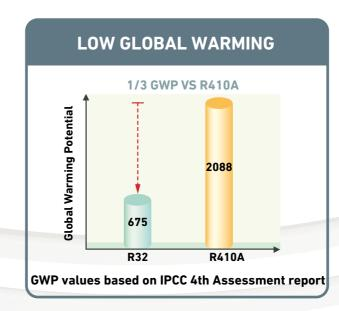


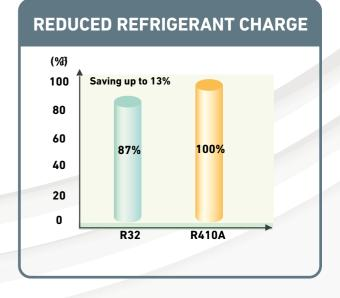
This next generation refrigerant boasts nearly 70% lower Global Warming Potential rate than R410A. Due to its superior qualities, R32 offers amazing energy efficiency benefits. It has a potential refrigerating effect that is 1.5 times that of R410A, meaning that it needs less energy to achieve the desired temperatures and requires less refrigerant volumes to operate.

#### **BENEFITS OF R32**

- Low Global Warming potential and Superior Energy Efficiency
- **2** Zero Ozone Depletion
- 3 Easy to recycle
- / It complies with F-Gas
- 5 Single component, easy to handle refrigerant
- 6 Already used in air conditioning systems and heat pumps worldwide
- 7 It requires up to 13% less charge compared to R410A







4 | mhiae.com MOVE THE WORLD FORW>RD

## **SPECIFICATIONS**

Mitsubishi Heavy Industries air to water heat pumps are a complete modern system for heating, cooling and producing hot sanitary water for living, offering effective energy saving.



#### **Indoor Unit (HMA)**

- · Flexible all in one indoor module for heating, cooling and hot water
- · Upgrading existing heating systems or new builds with requirements for high hot water performance
- Equipped with a capacity of 180 litres of heated domestic water heater
- · Integrated expansion vessel (10L)
- Has a built in condenser, as well two diverting valves (one of heating and cooling, the other for heating and hot water)
- Integrated electrical heater for backup
- · Extra additional heat connection (eg: gas boiler,
- Integrated controller (advanced version)
- · Available only in R410A version.



#### **Outdoor Unit**

- FDCW60VNX-W
   NEW
- MHI high quality outdoor unit using low GWP refrigerant -
- Availble only in 6kW version as a flexible combination (connectable to split box)
- Silent mode range expanded assuring sound pressure level of 35 db(A) at 5 meters
- Improved piping height from 7 to 20 meter
- Very energy efficient with a wide operation range
- · Latest inverter & DC twin rotary compressor technology
- Compact design for easy installation
- Built in drain pan heater to improve defrost
- · Blue coated fin for heat exchanger to prevent corrosion.



### **Advanced Controllers** RC-HY20-W, RC-**HY40-W**

Easy Operation: Advanced user friendly controller, which have large multicolor displays, It shows information about the status of the units. RC-HY20-W: Base version without extension module. RC-HY40-W: Advanced version with extension module. Room sensor and current sensor with cascade heat pump control function



Monitor and Control: The controller is compatible with myUpway, which is the internet function giving you a quick over view and presents the status of the installed units in order to monitor and manage the entire system. If an error occurs users will receive an email notification.

#### **Tank Unit**

- · Storage tank with coil designed to store hot sanitary water.
- Temperature indicator allows user to read and control water temperature in the tank
- · Large heating surface of the coil provides high hot utility water efficiency
- Manages water pressure up to 10 bar



#### **Split Box**

- · Built in condenser
- Easy installation by use of wall bracket
- · Good for flexible applications



## **SPECIFICATIONS**

#### All-in-one combination

Indoor	Model			HMA 60-S NEW	HMA 100-S NEW	HMA 100-S NEW		
Outdoo	or Model			FDCW60VNX-A	FDCW71VNX-A	FDCW100VNX-A		
Power source				400V 3N AC (230V single-phase) 50Hz	400V 3N AC (230V single-phase) 50Hz	400V 3N AC (230V single-phase) 50Hz		
Heating Nominal capacity		condition 1	kW	2.28 (0.50 - 8.00)	8.0 (3.0 - 8.0)	9.0 (3.5 - 11.0)		
		condition 2	kW	2.67 (0.50 -7.40)	8.3 (2.0 - 8.3)	9.2 (3.5 - 10.0)		
COP		condition 1		3.62	3.33	3.44		
		condition 2		5.32	4.09	4.28		
Cooling Nominal capacity		condition 1	kW	4.86 (0.80 -6.00)	7.1 (2.0 - 7.1)	8.0 (3.0 - 9.0)		
		condition 2	kW	7.03 (1.20 -7.80)	10.7 (2.7 - 10.7)	11.0 (3.3 - 12.0)		
EER		condition 1		2.64	2.68	2.81		
EER		condition 2		3.52	3.35	3.62		
Seasonal Space Heating *1 Energy Efficiency Class (W55/W35)			A++/A++	A+/A+	A++/A++			
Water	Heating Energy Efficiency Class *1			А	Α	A		
Seasonal Space Heating Energy Efficiency (W55/W35) *1			%	138/188	119/149	126/165		
Water Heating Energy Efficiency *1			%	89	99	98		
Seasonal Space Heating Energy *1 *2 Efficiency Class of package (W55/W35)				A++/A+++	A+/A++	A++/A++		
Seasonal Space Heating Energy *1 *2 Efficiency of package (W55/W35)				142/192	123/153	130/169		
Operation range (Ambient temperature)			heating		-20° - 43°C			
			cooling	15° - 43°C				
Operation range (Water temperature)			heating	25- 58°C (65°C, with immersion heater)				
			cooling	7-25°C				
Max re	frigerant pipe length		m	30				
Max he	ight difference between IU and OU		m	7				
iğ.	Height x Width x Depth		mm	1600(+ 40 max) x 600 x 610	1600(+ 40 max) x 600 x 610	1600(+ 40 max) x 600 x 610		
ndoor unit	Weight (without water in the system)		kg	160	164	164		
Ē	Tank Surface			Enamel Coated				
	Tank Volume total		liter	180	180	180		
	Volume of coil		liter	4.8	4.8	4.8		
	Volume expansion vessel		liter	10	10	10		
	Dimensions, climate system pipe	mm	22	22	22			
	Dimensions, hot water pipe			22	22	22		
	Water pipe connections		Compression fittings					
	Immersion Heater KW			9 (4.5 for single-phase) (3 Step)				
Max cu	rrent		А	20 (45 for 230V Single-phase)	20 (45 for 230V Single-phase)	23 (45 for 230V Single-phase)		

<sup>\*1</sup> European Average climate conditions

#### **Outdoor unit**

Model	FDCW60VNX-W NE	FDCW60VNX-A	FDCW71VNX-A	FDCW100VNX-A	FDCW140VNX-A		
Power source		1 phase 230V 50Hz					
Height x Width x Depth	mm	640 x 800 x 290		750 x 880 x 340	845 x 970 x 370	1300 x 970 x 370	
Weight	kg	46		60	81	105	
Sound Power level (A7/W35)	dB(A)	52	53	64	64.5	71	
Sound Pressure level*3 (A7/W35)	dB(A)	44	45	48	50	54	
Airflow	m3/min	41.5		50	73	100	
Refrigerant type		R32	R32 R410A				
Refrigerant volume (pipe length without additional charge)	kg (m)	1.3 (15)	1.5 (15)	2.55 (15)	2.9 (15)	4.0 (15)	
Dimensions, refrigerant pipe	mm(inch)	Gas pipe: OD 12.7(1/2"), Liquid pipe: OD 6.35(1/4")		Gas pipe: OD 15.88 (5/8"), Liquid pipe: OD 9.52 (3/8")			
Ref pipe connections		Flare Connection					
Max current	A	15		16	23	25	



#### Flexible combination

Split box				HSB60-W NEW	HSB60-W	HSB100	HSB100	HSB140	
Outdoor Model				FDCW60VNX-W	FDCW60VNX-A	FDCW71VNX-A	FDCW100VNX-A	FDCW140VNX-A	
Power source				1 phase 230V 50Hz	1 phase 230V 50Hz	1 phase 230V 50Hz	1 phase 230V 50Hz	1 phase 230V 50Hz	
Heating Nominal capacity	condition 1		kW	2.7 (2.70 - 8.00)	2.28 (0.50 - 8.00)	8.0 (3.0 - 8.0)	9.0 (3.5 - 11.0)	16.5 (5.8-16.5)	
	condition 2	High ca- pacity	kW	5.08 (0.90 - 7.60)	-	8.3 (2.0 - 8.3)	9.2 (3.5 - 10.0)	16.5 (4.2-17.2)	
		Low capacity	kW	2.64	2.67 (0.50 -7.40)	-	-	-	
СОР	condition 1			3.06	3.62	3.33	3.44	3.31	
	condition 2	High ca- pacity		5.16	-	4.09	4.28	4.2	
		Low capacity		5.42	5.32	-	-	-	
Cooling Nominal capacity	condition 1		kW	5.31(0.60 - 6.30)	4.86 (0.80 -6.00)	7.1 (2.0 - 7.1)	8.0 (3.0 - 9.0)	11.8 (3.1-11.8)	
	condition 2		kW	7.54 (1.20 - 7.80)	7.03 (1.20 -7.80)	10.7 (2.7 - 10.7)	11.0 (3.3 - 12.0)	16.5 (5.2-16.5)	
EER	condition 1			2.73	2.64	2.68	2.81	2.65	
	condition 2			3.57	3.52	3.35	3.62	3.78	
Seasonal Space Heating Energy Efficiency Class (W55/W35)				A++/A+++	A++/A++	A+/A+	A++/A++	A++/A++	
Seasonal Space Heating Energy Efficiency (W55/W35)			%	137/190	138/188	119/149	126/165	133/166	
Seasonal Space Heating Energy *2 Efficiency Class of package (W55/				A++/A+++	A++/A+++	A+/A++	A++/A++	A++/A++	
Seasonal Space Heating Energy *2 Efficiency of package (W55/W35)			%	141/194	142/192	123/153	130/169	137/170	
Operation range (Ambient	temper-		heating	-20°C -43°C					
ature)			cooling	15°C - 43°C					
Operation range (Water temperature)			heating	25°C- 58°C (65°C, with immersion heater)					
			cooling	7-25°C					
Refrigerant type				R32	R32 R410A				
Max refrigerant pipe length			m	30	30				
Max height difference between IU and OU			m	20		7	7		

#### Tank unit

Model		PT300	PT500	
Power source		-	-	
Volume	liter	279	476	
Volume of coil	liter	9.4	13	
Immersion heater	kW	Not included	Not included	
Height x Width x Depth	mm	1634 x 673 x 734	1835 x 832 x 897	
Weight	kg	115	156	
Dimensions, climate system pipe	inch	1" Male	1" Male	
Dimensions, hot water pipe	inch	1" Male	1" Male	
Inner Surface		Enamel		
Design Pressure Tank	Bar	10		
Design Pressure Coil	Bar	16		
Energy Class		С	С	

#### **Test conditions**

		Water Temperature	Ambient Temperature
IIti	condition 1	45°C out / 40°C in	7°C DB / 6°C WB
Heating	condition 2	35°C out / 30°C in	7-C DB / 6-C WB
Carlina	condition 1	7°C out / 12°C in	250C BD
Cooling	condition 2	18°C out / 23°C in	35°C DB

#### Split box

Model	HSB60-W NEW	MSB100	HSB140			
Power source		1 phase 230V 50Hz	1 phase 230V 50Hz	1 phase 230V 50Hz		
Operation range (Water	heating	25-58°C (65°C, with immersion heater)				
temperature)	cooling	7-25°C				
Max pressure, climate system	bar	10				
Connection Water System	mm	22	28	28		
Ambient temperature °C		5 - 35				
Height x Width x Depth	mm	400 x 460 x 250				
Weight	kg	16	18	23		
Recommended fuse rating	A	6	6	6		
Refrigerant type		R32 or R410A	R410A	R410A		

SPECIFICATIONS | 9

8 | mhiae.com MOVE THE WORLD FORW>RD

<sup>\*2</sup> In case of a room temperature sensor connected

<sup>\*3</sup> Sound pressure level is 1m away in front of outdoor unit at the height of 1m





# SYSTEM COMBINATIONS

Mitsubishi Heavy Industries extensive product range offers the right heat pump to suit every demand. Our product is a suitable comprehensive solution for existing buildings and houses as well as new builds.


#### **ALL-IN-ONE COMBINATION**

#### (Outdoor Unit + HMA system)

ALL-IN-ONE COMBINATION provides the comprehensive solution for all your heating, cooling and domestic hot water needs.

Each ALL-IN-ONE COMBINATION includes the set of an outdoor unit and HMA system, providing an all-inclusive indoor unit integrating hot water heater, immersion heater, circulating pump and climate system within one unit.

- Heating, Cooling and Hot water
- Easy installation and operation
   A single neatly packaged all-in-one indoor unit and a well designed outdoor make the installation as smooth and straight forward as possible.
- Ideal for residential use from apartments to small houses



#### **SYSTEM COMBINATIONS**

#### **FLEXIBLE COMBINATION**

#### (HSB system)

FLEXIBLE COMBINATION offers space heating and cooling with the option to add sanitary hot water to the system.

FLEXIBLE COMBINATION consists of an outdoor unit and HSB system (Split box) and by combining the separate accessories, FLEXIBLE COMBINATION makes installation even more complete for your climate needs.

#### Heating and cooling only option

Mitsubishi Heavy industries air to water heat pumps captures fresh air to heat or cool the property and ensure maximum comfort throughout the year. Heating and cooling only option is available by additionally connecting any FLEXIBLE COMBINATION with a charging pump and an immersion heater.

#### · Hot water option

Hot water system option can be available by additionally connecting any FLEXIBLE COMBINATION with a charging pump, an immersion heater, a tank and shuttle valve.

#### · Flexible installation of units

You can combine the variety of accessories to suit your demand.

 Available from 6kW (R32/R410A) to 14kW (R410A)





10 | mhiae.com MOVE THE WORLD FORW➤RD



## **SYSTEM SYSTEM COMBINATIONS COMBINATIONS**

### The following combination of the products is

# recommended.







· Split-box system for heating, hot

- Building heating load up to 8 kW
- · Heating, hot water, cooling
- Cooling down to 7 ° C

#### All-In-One 8

- Building heating load up to 8 kW
- · Heating, hot water, cooling
- Cooling down to 7 ° C

#### All-In-One 12

- Building heating load up to 11 kW
- · Heating, hot water, cooling
- water as required & cooling Cooling down to 7 ° C Building heating load up to 8 kW
  - Cooling down to 7 ° C

Flexible 6











#### Flexible 8

- water as required & cooling
- Cooling down to 7 ° C

- Split-box system for heating, hot
- Building heating load up to 8 kW

#### Flexible 12

- · Split-box system for heating, hot water as required & cooling
- Building heating load up to 11 kW
- Cooling down to 7 ° C

#### Flexible 16

- · Split-box system for heating, hot water as required & cooling
- Building heating load up to 16.5 kW
- Cooling down to 7 ° C

#### Heating & Cooling 6

- Split-box system for heating &
- · Building heating load up to 8 kW
- Cooling down to 7 ° C



#### **Heating & Cooling 8**

- Split-box system for heating & cooling
- Building heating load up to 8 kW
- Cooling down to 7 ° C



#### Heating & Cooling 12

- Split-box system for heating & cooling
- Building heating load up to 11 kW
- Cooling down to 7 ° C



#### Heating & Cooling 16

- Split-box system for heating & cooling
- Building heating load up to 16.5 kW
- Cooling down to 7  $^{\circ}$  C

Flexible





Combination 10

n 🚺

7

RC-HY40-W









FDCW60VNX-A

FDCW71VNX-A

FDCW100VNX-A

FDCW60VNX-A/W

FDCW71VNX-A

FDCW100VNX-A

FDCW140VNX-A

FDCW60VNX-A/W

FDCW71VNX-A

FDCW100VNX-A FDCW140VNX-A HMA 60-S

HMA 100-S

HSB60-W

HSB100

HSB140

HSB60-W

HSB100

HSB140

PT500

PT500





ME1030M

+ HR10M



VST05M

VST11M

VST20M

CPD11-

25M/65 CPD11-

ELK9M

## **ACCESSORIES**



### ECS40M/ECS41M

Extra mixing valve set, including a room sensor, for adjusting temperature in several climate systems. (e.g. A radiator system and an underfloor heating)

#### **Contents**

4 x Cable ties

2 x Aluminium tape

1 x Circulation pump

1 x Insulation tape

1 x Shunt motor

2 x Replacement gasket

1 x 3-way valve

2 x Temperature sensor

1 x Kit for accessory card

1 x Room sensor

2 x Heating pipe paste

ECS40M for maximum 80m<sup>2</sup> floor heating ECS41M for 80-250 m<sup>2</sup> floor heating

RC-HY40-W

НМА



#### RTS40M

Room sensor

RC-HY40 and HMA include one sensor







#### AXC30M

Accessory card



НМА





#### RMU40M

Room sensor/controller with multicolour display



RC-HY40-W



#### VST05M / VST11M / VST20M

Reversing valve for using hot water accessories and prioritising hot water demand.

VST05M (Ø 22mm, Max.electric charge output: 11kW) VST11M (Ø 28mm, Max.electric charge output: 17kW) VST20M (DN32, (11/4"), Max.electric charge output: 40kW)



#### **ACCESSORIES**



#### VCC05M / VCC11M

Reversing valve for changing operation of cooling and heating. VCC05M (Ø 22mm) VCC11M (Ø 28mm)





#### **EMK300M / EMK500M**

Energy measurement kit for measuring the flow and temperature differences in the charge circuit. Information can be shown on RC-HY40's display.

EMK300M (Measurement range 5.0-85

EMK500M (Measurement range 9.0-150 l/min)

RC-HY40-W

НМА



#### Anode M300 / Anode M500

Magnesium anode chain Anode M300 for PT300 (Ø26 x 8 pieces (G1")) Anode M500 for PT500 (Ø33 x 5 pieces (G11/4"))

PT300

PT500



#### Anode T300/Anode T500

Anode titanium complete Anode T300 for PT300 (Length: 200mm, G34", 230V) Anode T500 for PT500 (Length: 400mm, G3/4"230V)

PT300

PT500



#### HR10M

Relay for ME1030M Used to control external 1 to 3 phase loads such as oil burners, immersion heaters and pumps.

PT300

PT500



#### ME1030M

Immersion heater designed to heat up domestic hot water installations. (3kW, G11/2', 230V)

PT300

PT500



#### CPD11-25M/65 / CPD11-25M/75

DC Motor controlled water pump. HSB60-W/100 --> CPD11-25M/65

HSB140 --> CPD11-25M/75



#### ELK9M

Immersion heater that can be used to supplement the heating capacity of heat pumps.

Power source: 3~400V50Hz

Output: 9kw

Fuse 13A

14 | mhiae.com MOVE THE WORLD FORW>RD ACCESSORIES | 15

#### Before use

In order to get the greatest benefit from our Air to Water Heat Pump, read thoroughly the User's Manual .

#### Places

Do not install in places where combustible gas could leak or where there are sparks. Keep away from places where combustible gas could be generated, flow or accumulate, or locations containing carbon fibres, otherwise there is a danger of fire.

#### Installation

Installation must be carried out in accordance with current norms and directives

Current regulations require the inspection of installation before commissioning and the inspection must be carried out by a suitable qualified personnel and should be documented. Improper installation will lead to water leakage, electric shocks, fires and other serious problems.

Make sure that the indoor unit and the outdoor unit are stable in installation and fixed on stable base.



### MITSUBISHI HEAVY INDUSTRIES AIR CONDITIONING EUROPE

Mitsubishi Heavy Industries Air Conditioning Europe Ltd 5 The Square, Stockley Park, Uxbridge, UB11 1ET http://www.mhiae.com

#### ISO9001

Our Air-Conditioning & Refrigeration Division is an ISO9001 approved factory for residential air conditioners and commercial-use air conditioners (including heat pumps).



BIWAJIMA PLANT
Mitsubishi Heavy Industries, Ltd
Air-Conditioning & Refrigeration Division
Certified ISO 9001



MITSUBISHI HEAVY INDUSTRIES-MAHAJAK AIR CONDITIONERS CO., LTD. Certified ISO 9001 Certificate Number: 44 100 980813

#### ISO14001

Our Air-Conditioning & Refrigeration Division has been assessed and found to comply with the requirements of ISO14001.





MITSUBISHI HEAVY INDUSTRIES-MAHAJAK AIR CONDITIONERS CO.,LTD. Certificate Number: 04 104 980813

